Service Bulletin

Mazda North American Operations Irvine, CA 92618-2922



© 2012 Mazda Motor of America, Inc.

Subject:

CONDENSATION / FOG IN FRONT AND REAR COMBINATION LIGHTS

Bulletin No: 09-046/12

Last Issued: 12/21/2012

BULLETIN NOTE

- This bulletin supersedes the previous bulletins 09-057/10 issued on 12/23/10, 09-016/09 issued on 11/19/09, 03/20/09 and 03/26/09, and 09-007/08 issued on 02/11/08. The APPLICABLE MODEL(S)/VINS has been revised.
- Changes are noted below beside the change bar in Red.

APPLICABLE MODEL(S)/VINS

 2011-2013 Mazda2
 2003-2014 Mazda6
 2007-2012 Mazda CX-7


 2004-2013 Mazda3
 2006-2013 Mazda MX-5
 2007-2013 Mazda CX-9

 2006-2013 Mazda5
 2013-2014 Mazda CX-5
 2004-2011 Mazda RX-8

DESCRIPTION

Some customers may complain of condensation/fog inside the front or rear combination lights. The recent new models have been fitted with a clear lens which can cause the symptom to be more noticeable, however, it does not affect the performance of the light. This condensation/fog is a natural phenomenon that occurs when there is a fairly large temperature difference between the inside and the outside of the light housing. It is normal for very small water drops to appear in certain locations on the light units where the air is stagnant (condensation), making the lens look whitish (fog). This happens mostly in the corners and narrow spaces, and will typically clear during warmer ambient temperatures, or when the lights have been on for some time.

Explain to the customer that this is a natural phenomenon and not a quality defect. DO NOT attempt repairs as this is considered normal, and is NOT covered under Warranty. Replacing the light unit will not correct this symptom.



Bulletin No: 09-046/12	Last Issued: 12/21/2012
© 2012 Mazda Motor of America, Inc.	

DETERMINATION/TESTING

NOTE:

- The location where the bulbs are fitted has a high air volume with good air circulation, therefore, if a
 large or heavy amount of condensation appears here, the light unit should be replaced. A small
 amount of condensation here is considered normal and should clear after the lights have been on
 for some time and the light unit should not be replaced. Refer to the following pictures for examples.
- If the outside conditions are unfavorable (cold and damp), even fog (dew concentration) as shown in the following pictures will take some time to clear up. Therefore, be careful in making a decision. A picture will be required with every claim for Warranty. If a light unit is found with no problem, and no picture is sent in, the claim may be later debited. You can also perform the following test to determine if the light unit should be replaced.
- 1. In sunny weather or inside a warm garage, remove a bulb/socket and add cold/cool (not hot) air with a hair dryer for approximately 5-10 minutes.
 - If the condensation/fog clears, it is normal, and the light unit should not be replaced.
 - If the condensation/fog does not clear, it is abnormal (water entry is suspected), and the light unit should be replaced.

Water entry is where rain water comes into the inner light and stays as waterdrops on the inside of the lens. The possible causes of "water entry" because of a part issue are:

- Poor sealing joint between the lens and housing.
- Missing or poor sealing of gasket. (NOTE: If the light unit was previously repaired and any seals are missing, this is not covered under Warranty. Contact your DSM in this situation before replacing the light.)
- Cracked lens and/or housing.
- Poor installation of respiration tube at ventilation hole.

NOTE: Causes of water entry from owner/operator treatment of vehicle (that should be avoided and are not covered under Warranty) are:


- The light and the surrounding area receive too much water in high-pressure washing.
- The lens cracks from using a special cleaning agent with solvent.

Examples of Light Units With Condensation/Fog That Should NOT Be Replaced

Condensation/fogging along the edges and in the corners is considered normal.









Bulletin No: 09-046/12 © 2012 Mazda Motor of America, Inc.

Last Issued: 12/21/2012









 Bulletin No:
 09-046/12
 Last Issued:
 12/21/2012

 © 2012 Mazda Motor of America, Inc.
 Last Issued:
 12/21/2012

Some condensation/fogging on the lens is considered normal.







 Bulletin No:
 09-046/12
 Last Issued:
 12/21/2012

 © 2012 Mazda Motor of America, Inc.
 Last Issued:
 12/21/2012





 Bulletin No:
 09-046/12
 Last Issued:
 12/21/2012

 © 2012 Mazda Motor of America, Inc.
 12/21/2012
 12/21/2012

Examples of Light Units With Condensation/Fog That Should Be Replaced

Heavy/large amount of condensation on the lens is not normal.







 Bulletin No:
 09-046/12
 Last Issued:
 12/21/2012

 © 2012 Mazda Motor of America, Inc.
 Last Issued:
 12/21/2012



