## SERVICE INFORMATION

Mazda Motor Europe GmbH Hitdorfer Str. 73 D - 51371 Leverkusen Germany TEL : +49 (0) 2173 943-658 FAX : +49 (0) 2173 943-424



UPDATED

Category	Technical		<sup>Ref. No.</sup>	Page	
ZOT			MME/E003/12A	1 of 7	
Coverage	Date Issued				
☐ Distributor only ■ Please in	February 14, 2012				
Please convey this information t	Date Revised				
■ Warranty Dept. ■ Parts De	December 5, 2012				
Applicable Models		Applicable Countries or Specifications			
Mazda2 (DE), Mazda3 (BL), Mazda5 (CW), Mazda6 (GH) (fleet & non-fleet), Mazda6 (GJ), MX-5 (NC) with OEM TomTom Navigation System and CX-5 TomTom Navigation box (OEM and DLR Accessories)		Europe			

### Update Note: Mazda6 (GJ) has been added to "Applicable Models"

### Subject: TomTom Navigation Live Service Activation and De-activation (modem-off setting procedure)

### 1) Live service activation for "Live countries";

### - For all OEM TomTom Navigation systems and CX-5 Navi box DLR accessories kit.

TomTom Navigation includes "Live service" with 3 months free of charge as trial period for some countries.

To offer the service, user has to do the "Activate" on the screen.

Please follow the procedure below and execute it before the vehicle is handed to customer.

### 2) Live service de-activation (Modem-off setting) for "non Live countries"

### - For CX-5 TomTom Navigation box, Accessories DLR kit.

(Part No. KD51-79-EZXA (for LHD), "Non Live countries" CX-5 Navi box Accessories DLR kit, Dealer has to do the following

"Modem-off" procedure before vehicle is passed to customer. Otherwise, "Activate" in "Non Live countries" might cause an unexpected problem to the Navigation unit )

### Live countries;

Belgium, France, Germany, Ireland, Italy, Luxembourg, Monaco, Netherlands, Portugal, San Marino, Spain, UK, Vatican City

### Non Live countries;

Albania, Andorra, Austria, Beralus, Bosnia and Herzegovina, Bulgaria, Canary Islands, Croatia, Czech Republic, Denmark, Estonia, Faroe Islands (Denmark), Finland, Georgia, Greece, Greenland (Denmark), Guernsey (UL) Hungary, Iceland, Latvia, Liechtenstein, Macedonia, Malta, Moldova, Montenegro, Norway, Poland, Romania, Russia, Serbia, Slovakia, Svalbard (Norway), Sweden, Switzerland, Turkey, Ukraine,

## <Over view>

			Mazda2 (DE), Mazda3 (BL), Mazda5 (CW), Mazda6 (GH) (fleet & non-fleet), Mazda 6 (GJ), MX-5 (NC) with OEM TomTom Navigation System	OEM fitted	m Navigation box DLR Accessories
Live countries	1)	Live service activation	Needed		
	2)	Modem o setting	Not needed		
Non Live countries3)Live service activation			Not needed (Impossible to activate)		Prohibited (Need modem off setting at first)
	4)	Modem o setting	f		Needed

Note; Necessary action as above will also be included into dealer PDI (to be implemented until end of March 2012)

# <1) Live service activation procedure>

- a. Touch the Navigation screen, then,
- b. Push the "Activate LIVE" button c. Once activated, the icon changes to " Live services"
  - Mazda2, 3,5,6 and MX-5 screen



- CX-5 Navigation box screen



# <2) Modem off setting procedure>

1. Press the audio power button to Audio ON.



2. Change to FM mode by pushing the Power/Volume Dial, which is located in the left bottom.



3. 1) Press and hold the audio power button.2) Additionally press "SEEK >>I"

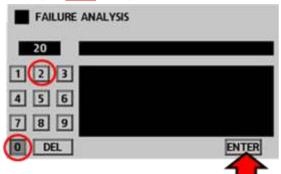




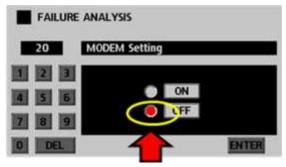
Navi screen changes as below



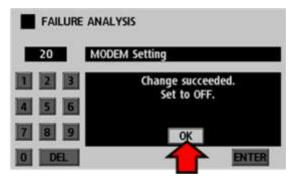
4. Input <u>"20"</u> and press Enter



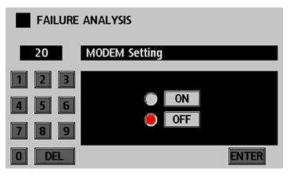
5. Press "OFF"



6. Press "OK"



7. Wait at least 10 sec. after this screen



8. Press the audio power button twice





# Wait until screen will be OFF(black out)

9. Confirm that Main menu left bottom icon is changed to "Services"



# < Attachment: What is "LIVE SERVICES>

### **LIVE Services**

TomTom LIVE Services offers the best real-time services straight to your TomTom device, all in one convenient bundle (for availability see "LIVE Coverage"). This bundle includes TomTom HD Traffic, Safety Cams, Local Search with Google, Weather Forecast and QuickGPSfix:

Note; Service availability is differ to countries, please confirm it in " tomtom.com/services".



#### **TomTom HD Traffic**

It's officially the quickest way through the traffic. With more accurate traffic info, wider coverage – and up to seven times more updates than anyone else – independent tests prove TomTom HD Traffic is the best way to beat the jams. This dynamic route guidance takes into account constant updates, to allow for any traffic jams that may occur while you are driving.

- Coverage You're covered wherever you go in TomTom HD Traffic countries, with information on 99,9% of roads in your country, including the secondary roads other providers ignore.
- Frequency With the traffic situation often changing quickly, you'll need to know the latest TomTom HD traffic information is updated every two minutes, directly to your device.
- Accuracy Highly accurate information from multiple sources means you get reliable arrival times, so even if you are delayed, you know about it.

Detailed incident report about the duration, length and cause of delays on your route means you have all the information you need to make a decision – whether or not to take the alternative route that is automatically offered to you if it's available.

#### **Safety Alerts**



The Mazda navigation system receives real-time mobile speed camera locations, including reports from other users. It also warns the driver of other alerts, such as fixed safety cameras and average speed checks on the road ahead. Availability depends on the regulations

### **Google Local Search**



You can tap into the latest local Google listings to locate anything from Indian restaurant to flower shops, wherever you are. Type in any search word, find matching locations and let the Mazda navigation system take you there.

### Weather Forecast

Receive the latest local and five-day forecasts to help you plan your journey better and drive more safely.

### QuickGPSfix

Drive off more quickly. Speed up the time it takes to determine your GPS position.



**Note; In LIVE countries, each Mazda navigation device is equipped with 3 months of free LIVE Services.** This trial period starts, when the activation button on the navigation screen is pressed. After the trial period, the owner has an option to extend LIVE Services for a year through TomTom HOME.

## <Attachment 2: Recommendation to use "Latest Map Guarantee>

- For all OEM TomTom Navigation system and CX-5 Navi box (both OEM and Accessories DLR kit) - Affected countries ; All



Start driving with the latest map - guaranteed! If a new map for your device is available within 60 days of first use, you can download that map for free via <u>tomtom.com</u>. Please note you are only entitled to one free map download. To check whether a new map is available, owners only need to register with TomTom using their SD card.